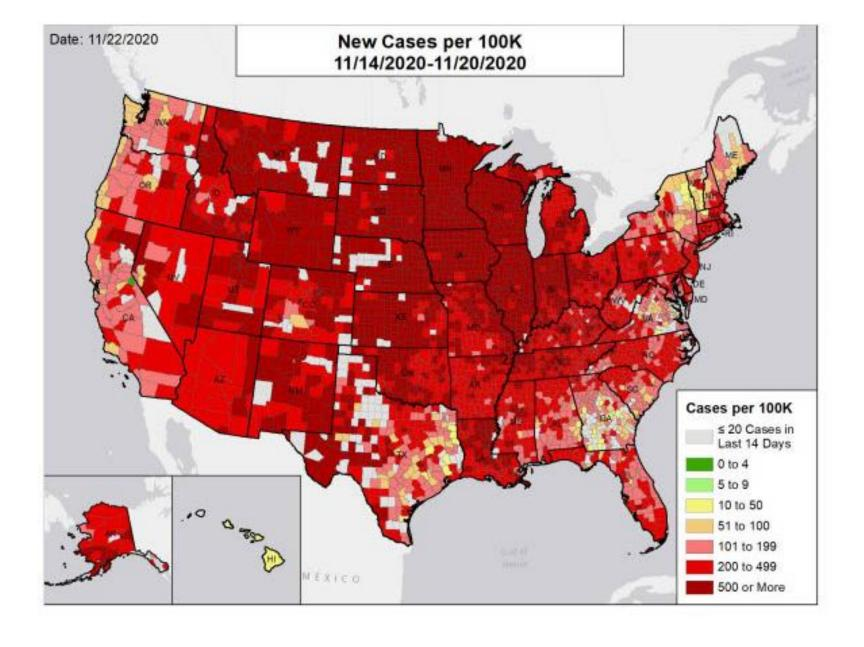
Louisiana's COVID Update

November 24, 2020



National Picture

Per the White House Coronavirus Task Force Report, November 22





TESTS CONDUCTED

3,381,795

CASES REPORTED

224,403

6,323

185,960

U.S. STATES: CASES PER CAPITA

Percent Infected: 4.7903%

15. Alabama

Population: 4,903,185

16. Louisiana

Population: 4,648,794

17. Oklahoma

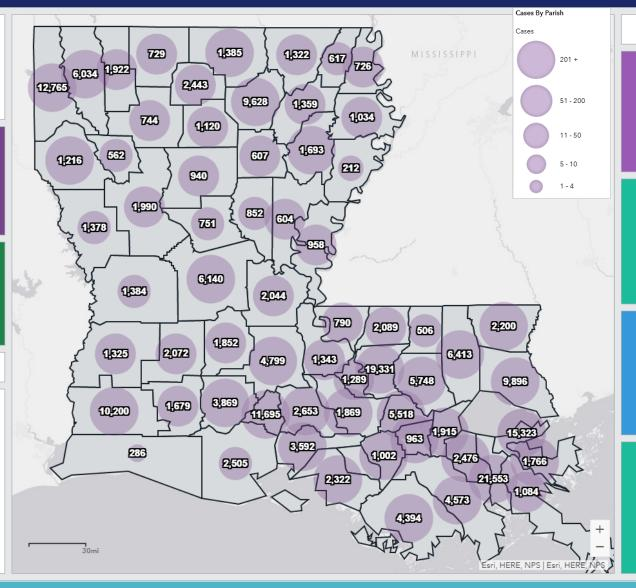
Population: 3,956,971 Percent Infected: 4.7040%

18. Kansas

Population: 2.913.314

NATIONAL RANK





CURRENT HOSPITALIZATION INFO

COVID+ PATIENTS

1,052

NOT ON VENT

939

ON VENTILATOR

113

PATIENTS UNDER INVESTIGATION

64

NOT ON VENT

62

ON VENTILATOR

2

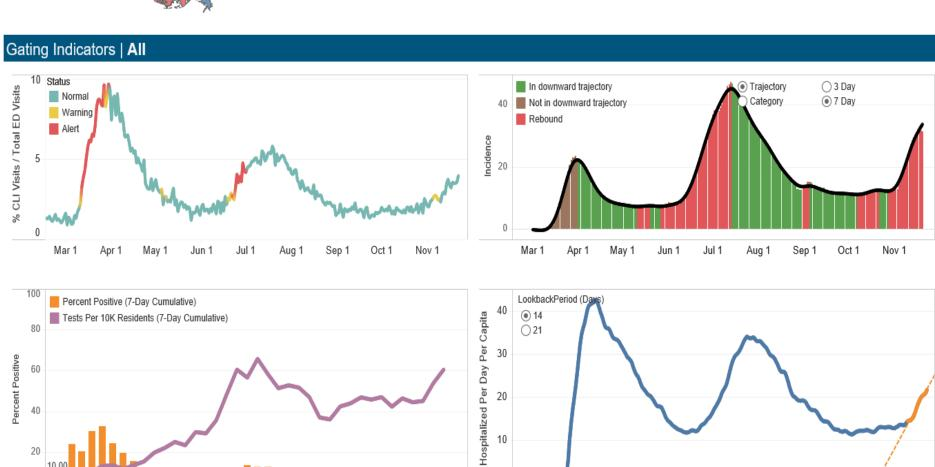
Statewide **Trends**



May 1

Jul 1

20



Oct 1

Nov 1

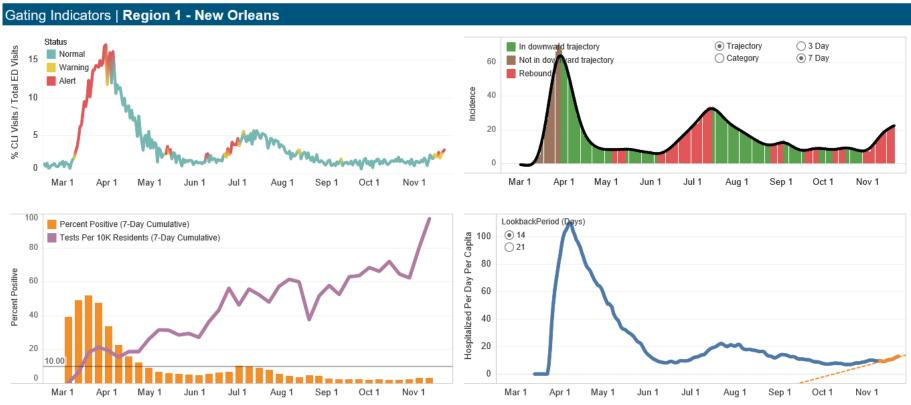
Sep 1

Aug 1



Region 1 New Orleans Trends

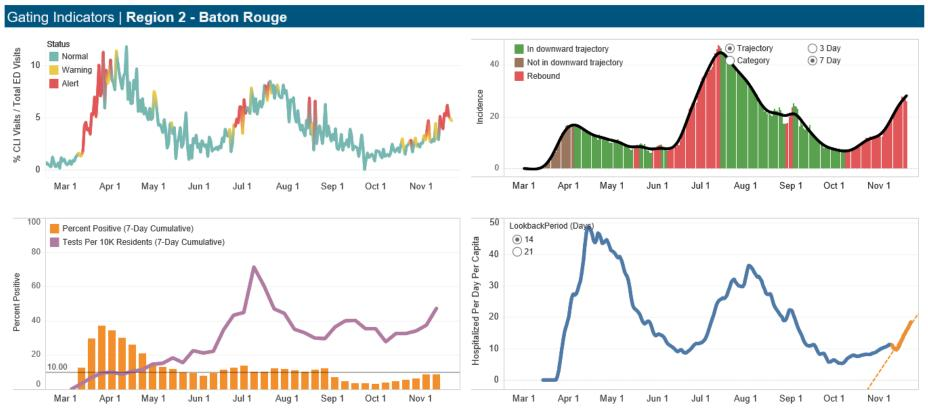






Region 2 Baton Rouge Trends

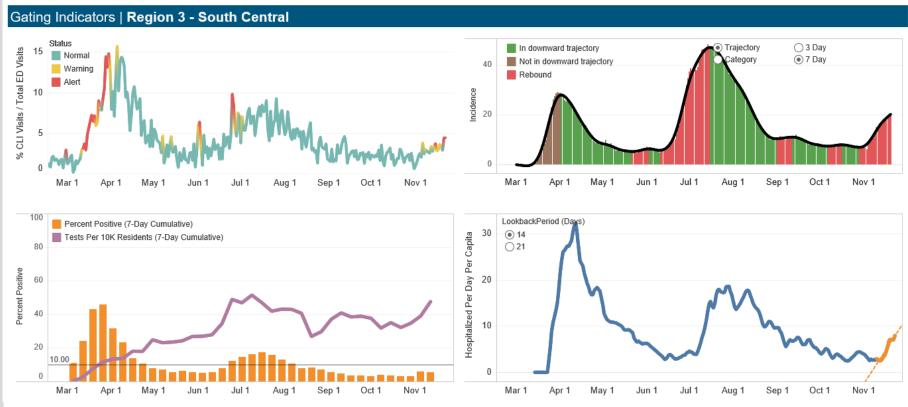






Region 3 South Central Trends

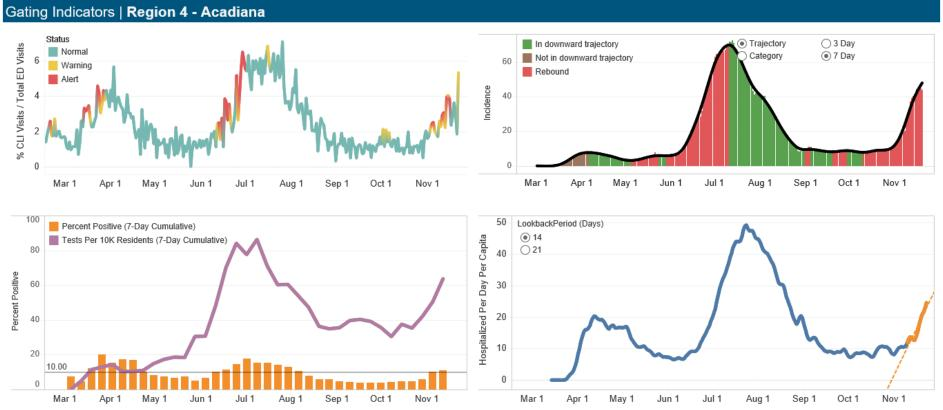






Region 4 Acadiana Trends

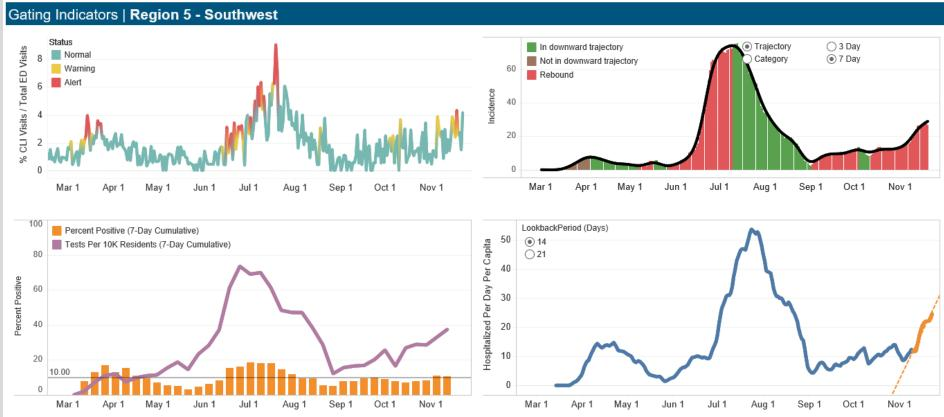






Region 5 Southwest Trends







Region 6 Central Trends

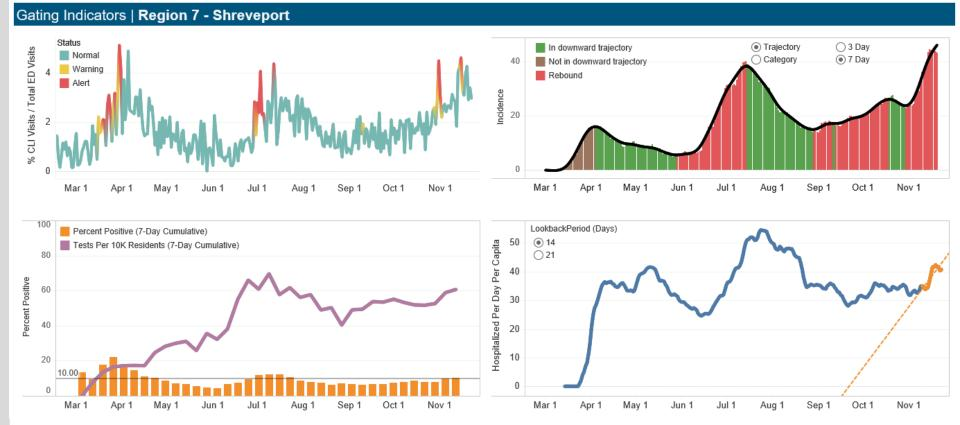


Gating Indicators | Region 6 - Central Status Trajectory 3 Day In downward trajectory % CLI Visits / Total ED Visits Normal 7 Day Not in downward trajectory Warning, Rebound Alert ncidence 50 May 1 Jul 1 Oct 1 Nov 1 May 1 Oct 1 Mar 1 Apr 1 Jun 1 Aug 1 Sep 1 Mar 1 Apr 1 Jun 1 Jul 1 Aug 1 Sep 1 Nov 1 LookbackPeriod (Days) Percent Positive (7-Day Cumulative) ① 14 Hospitalized Per Day Per Capita Tests Per 10K Residents (7-Day Cumulative) ○21 Percent Positive 60 20 10 20 10.00 Mar 1 May 1 Sep 1 Oct 1 Nov 1 Mar 1 Apr 1 Sep 1 Oct 1 Nov 1 Jun 1 Jun 1 Aug 1



Region 7 Shreveport/ Bossier Trends

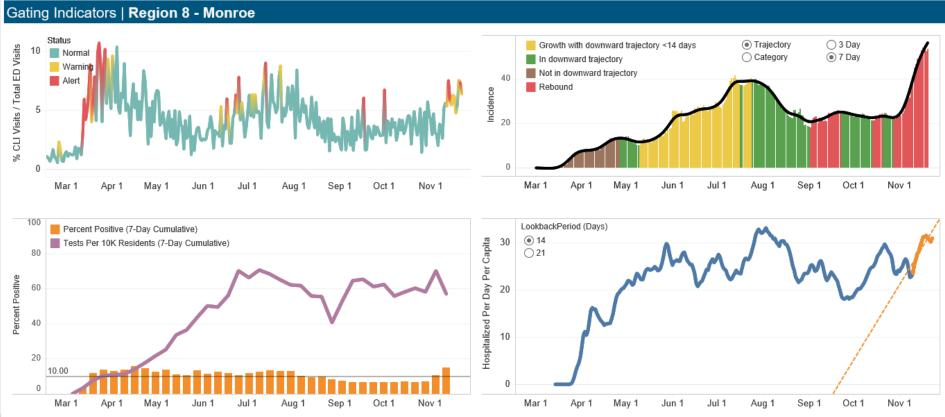






Region 8 Monroe Trends







Region 9 Northshore Trends







Gating Criteria Status - Oct 29



Region	COVID-like Illness	Cases	Hospitalizations
STATE	Increasing	Plateau	Plateau
Region 1 (New Orleans)	Increasing	Decreasing	Increasing
Region 2 (Baton Rouge)	Plateau	Increasing	Increasing
Region 3 (South Central)	Increasing	Decreasing	Increasing
Region 4 (Acadiana)	Plateau	Plateau	Decreasing
Region 5 (Southwest)	Plateau	Plateau	Plateau
Region 6 (Central)	Plateau	Plateau	Increasing
Region 7 (Shreveport/Bossier)	Plateau	Decreasing	Decreasing
Region 8 (Monroe)	Plateau	Decreasing	Decreasing
Region 9 (Northshore)	Plateau	Decreasing	Increasing

Gating Criteria Status - Nov 23



Region	COVID-like Illness	Cases	Hospitalizations
STATE	Increasing	Increasing	Increasing
Region 1 (New Orleans)	Increasing	Increasing	Increasing
Region 2 (Baton Rouge)	Increasing	Increasing	Increasing
Region 3 (South Central)	Increasing	Increasing	Increasing
Region 4 (Acadiana)	Increasing	Increasing	Increasing
Region 5 (Southwest)	Increasing	Increasing	Increasing
Region 6 (Central)	Plateau	Increasing	Increasing
Region 7 (Shreveport/Bossier)	Increasing	Increasing	Increasing
Region 8 (Monroe)	Increasing	Increasing	Increasing
Region 9 (Northshore)	Increasing	Increasing	Increasing

Return to Revised Phase Two*

Occupancy limits

Up to 25% occupancy with social distancing and masks mandated:

Sporting events

Up to 50% occupancy with social distancing and masks mandated:

- Gyms and fitness centers
- Restaurants, coffee shops and cafes
- Casinos and video poker
- Non-essential retail

Up to 75% occupancy with social distancing and masks mandated:

Churches and places of worship

Return to Revised Phase Two*

Bar limitations for parishes with more COVID spread

- Bars in parishes with greater than 5% positivity: Must close to indoor consumption, can allow outdoor seating up to 50 people, seated and spaced out and masks mandated.
- Bars in parishes with 5% or below positivity: Can allow indoor consumption up to 25% occupancy seated and spaced out; outdoor consumption encouraged and masks mandated.

Reduction in gathering sizes at Event Centers:

- Indoors, limited to 25% occupancy, masks required, up to 75 people
- Outdoors, limited to 25% occupancy, masks required, up to 150 people, where social distancing is not possible

High-risk individuals are encouraged to stay home

- Individuals 65 years old or older
- Long-term care facility residents
- Vulnerable individuals: immunocompromised OR one or more of the following health conditions with poor control:

High blood pressure

Diabetes

Obesity

Chronic kidney disease

Heart disease



CORONAVIRUS.LA.GOV

Text LAGOV to 67283 to option to texts from the Governor

